

4184 E. Conant St. Long Beach, CA 90808 Tel. 888-900-1002 Fax. 310-900-1088 www.turboairinc.net

Project :	
Model #:	
Item #:	Qty:
Approval:	

## **Unit Cooler**

### Model: LEDO36BE(OX, NX, OM, NM)



### 

- Blue anti-corrosion-fin increases the life span of the coil.
- Air-pass guard is located at the bottom of the coil to improve heat exchange rate.
- Easy to replace defrost heater (LED model).
- Corrugated fin is used to increase heat exchanges rate by expanding the surface area.
- Even in confined space, all parts can be reached easily by opening the front cover.
- Location of power connector makes replacement of motor convenient.
- Seamless inner groove copper tube increases the heat exchange rate by reducing the space between the fin and copper tube.
- Venturi type distributor and precise orifice hole are used to minimize the pressure drop and maximize the freezing capacity respectively.

- Even in confined space, all parts can be reached easily by opening the front cover.
- Thermostat is installed to prevent over temperature on heater.
- Circuit opens automatically over 70°F.
- Parts available:
  Expansion Valve (Sporlan) (Factory Pre-mounted)
  Solenoid Valve (Sporlan) (Factory Pre-mounted)
  Thermostat (Johnson Control) (Shipped Loose)
- The spiral fan guard enables cold air to be delivered efficiently and thoroughly.
- The protruding fan and motor placement substantially reduce vibration and noise.
- EC Motor (Dual Speed) for high energy efficiency.
- Anti-oxidizing stainless steel mounting and bolts.









# **Unit Cooler**

### Model: LEDO36BE(OX, NX, OM, NM)

#### LED ELECTRIC DEFROST MODEL 60HZ WITH EC MOTOR (DUAL SPEED)

	Capacity	(R-404A)			Capacity	Fan Data					
1	10°F / 6°C TD -20°F / -29°C SST				10°F / 6°C TD		12°F / 7°C TD		- Fall Data		
-20°F / -2			-22°F / -30°C SST		-20°F / -29°C SST		-22°F / -30°C SST		OFM/m-31.1		
BTUH	Watts	BTUH	Watts	BTUH	Watts	BTUH	Watts	CFM/m <sup>3</sup> H		No.	
3764	1102	4432	1298	3678	1077	4325	1267	772	1312	1	

EC Motor Data Defrost Heaters				Connections (Inches)				Approx.	AWEF Value			
230V 1Ph 60Hz			Total	Amps	Connections (inches)			Net Weight				
HP	Total Amps	Watts	Watts	230/1/60	230/3/60	COIL INLET	SUCTION	EQUALIZER	DRAIN	(Lbs. / Kg)	R-404A	R-448A / R-449A
1/25	0.45	25	1020	4.4	2.6	1/2 OD	5/8 ID	1/4 OD	3/4 MPT	32 / 15	3.94	3.94

Design and specifications subject to change without notice

LED036BEOX: R404A TXV "SBFSE-AA-Z" (Inlet: 3/8", Outlet: 1/2") Pre-installed

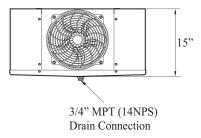
LED036BENX: R448A/R449A TXV "SBFDE-AAA-Z" (Inlet: 3/8", Outlet: 1/2") Pre-installed

LED036BEOM: R404A TXV "SBFSE-AA-Z" (Inlet: 3/8", Outlet: 1/2") & LLSV "E3S130" (3/8") Pre-installed

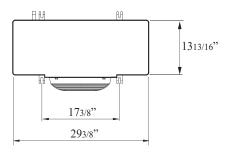
LED036BENM: R448A/R449A TXV "SBFDE-AAA-Z" (Inlet: 3/8", Outlet: 1/2") & LLSV "E3S130" (3/8") Pre-installed

#### ■ WARRANTY: 1 Year Fan Motor and Parts Warranty

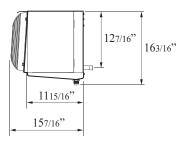
(unit: inch) **PLAN VIEW** 



#### **FRONT VIEW**



**TOP VIEW** 



**SIDE VIEW** 









■ **Toll Free**: 888-900-1002









